


Contents

Office	2
Entrance Hall / Lobby Elevator Hallway Other Restroom Whiteboard / Blackboard / Screen Furniture	2 8 10 12 15 18
Hospitality	20
Hotel	20
Retail	22
Shopping Complex Retail Store Restaurant / Cafe Convenience Store	22 24 25 28
Education	29
University / School Building	29
Healthcare	31
Clinic Hospital	31 33
Residential	36
Main Entrance Mail Room Living Space Common Area Elevator Entrance Door	36 39 40 42 43 44
Transportation	46
Station Restroom	46 52
Exterior	53
Glass Wall	59







Office



FW-1212 / Eaves, soffits

Nihonbashi Mitsui Tower

Entrance Hall / Lobby








FW-7011 / Soffits Kasumigaseki Building


951-)



Entrance Hall / Lobby











PS-957, CH-1631 / Walls Office Building


CH-1627 / Walls PS-506 / Doors







3M Japan Sagamihara Office






PS-949, PS-952, PS-885, PS-1441 / Walls

Nishi-ikebukuro Park Front Building

Entrance Hall / Lobby



GPS-957 / Accoustic panels, upper wall



DW-1883MT / Wall panels, cabinets



Nohara Holdings Headquarters



FW-1744, FW-7011, WG-1704 / Wall panels





Tokai-denshi Sendai Branch DG-1156 / Walls

Otemachi Park Building

Elevator





Before After ME-1435 / Walls Office Building

Elevator Office



Sumitomo Fudosan Fukuoka Hanzomon Building MW-1417 / Walls ME-2024 / Louvers



FW-1207 / Walls ME-1437 / Elevator doors



Nishi-ikebukuro Park Front Building



Mitsuwa Shoko Head Office Building DW-1898MT / Walls, elevator doors



FE-1733 / Walls

Otemachi Park Building



FW-627 / Walls



Empire Building



AE-1959MT / Walls DW-1884MT / Doors SG Terrace Building

Hallway

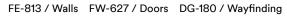






Otemachi Park Building CH-1629AR / Walls Otemachi Park Building CH-1629AR / Walls FE-1967 / Doors Sumitomo Fudosan Fukuoka Hanzomon Building







DW-1898MT / Walls ME-1175 / Areas around the doors

Office Building

Empire Building

Hallway Office







WG-2076 / Walls DW-1884MT / Door ME-2023 / Trims


WG-2076 / Sliding doors SG Terrace Building

Other



FW-7011 / Acoustic ceiling panels

Office



ME-1685, CH-1676 / Wall panels

Other Office



DW-1899MT / Walls

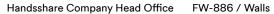


DW-1871MT / Walls



DW-1898MT / Walls





Tokai Housing Headquarters Building

Mitsuwa Shoko Head Office Building

Restroom





Vanity doors







FE-1727 / Walls



FE-1727 / Restroom stall doors

Otemachi Park Building

Restroom





CH-2116 / Locker doors



VM-2034 / Walls ME-1961 / Restroom stall doors

Sumitomo Fukuoka Hanzomon Building

VM-2034 / Walls ME-1961 / Restroom stall doors

Restroom





LE-1109 / Restroom stalls FW-1259 / Walls



Empire Building

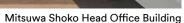
FW-1259 / Walls, vanity doors ME-1466 / Restroom stalls FA-1095 / Right


...

















IL-1852 / Wall

3M Japan Shinagawa Head Office



PS-007AR / Walls



WH-200

KOKUYO Tokyo Showroom

Mitsuwa Shoko Head Office Building



Furniture Office





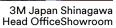


CH-1628AR / Table top

Handsshare Company Head Office



FW-1294AR / Table top





FW-1022AR / Planter DG-1587 / Table top

© 2020, 3M. All rights reserved.



FW-1022AR / Locker doors

Nitori Shibuya Koen-dori Building



DW-1883MT / Cabinet doors

Tokai House Sendai Branch

Hotel Hospitality





NU-2001 / Walls FE-1966, VM-2038 / Elevator interior




NU-2001 / Walls Nest Hotel Kyoto Shijo Karasuma

Hotel Hospitality

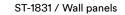


FW-1770 / Wall panels












Best Western Plus Hotel Fino Chitose





AE-1928MT / Walls





Custom pattern / Exterior wall panels

ME-380 / Walls, front ceiling

ME-380 / Walls Roppongi Hills







NU-1240 / Wall panels FW-650 / Columns, window ceiling NU-1240 / Right wall





FW-650 / Walls FW-650 / Walls Roppongi Hills

Retail Store Retail











FW-656 / Walls Shop in Tokyo

Restaurant / Cafe
Retail





ME-2023 / Range hoods Lady Blue

Restaurant / Cafe

Retail









ME-2023 / Ceiling beams, side pillars

FW-1306 / Elevator door

Tokyo Cafe

Restaurant / Cafe

Retail

Photo: Forward Stroke inc.





FA-1156, VM-1694 / Ceiling

DG-1786 / Table top

Hakone Kowakien Tenyu Hotel


Convenience Store





FW-7011 / Walls Meguro Train Station

University / School Building





DW-1902MT / Louvers



DW-1902MT / Louvers AE-1646 / Doors Nippon Institute of Technology

University / School Building



DW-1883MT / Walls





FW-1296, LZ-461 / Walls




FW-1037 / Walls



WG-663 / Walls Tokyo College of Music

Clinic





DW-1888MT / Partitions Akihabara General Dental Clinic

Clinic

Photo:Daiki Morita Design:JOINT CENTER



PS-1864MT / Walls Monte Orthodontic Clinic

Hospital Healthcare



DG-1022 / Walls Tokyo Clinic

Hospital



AE-1632 / Reception desk, upper wall and wayfinding

© 2020, 3M. All rights reserved.

Tokyo Medical University Hospital

Hospital Healthcare



DW-1898MT / Doors



PS-976SR / Console panel



PS-1187 / Elevator doors and walls





DW-1898MT / Doors DG-1528 / Wayfinding

Tokyo Medical University Hospital

Main Entrance Residential







EX-Custom pattern / Louvers



Park Court Akasaka Hinokicho Tower



EX-Custom pattern / Louvers


Park Court Ichibancho

Main Entrance

Residential









FW-1122EX / Soffits Apartment FW-1022 / Entrance door Apartment

Main Entrance Residential



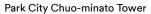


WG-2707 / Eaves Sun Grande Sakurabashi

WG-2707 / Entrance doors









FW-7015 / Louvers, ceiling

Osaki Garden Residence

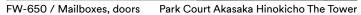



FW-1124 / Lattice

Mail Room Residential



















FW-1022 / Mailboxes, doors

Apartment

Living Space Residential







FW-1286 / Walls Park City Chuo-minato The Tower

FW-1255 / Doors

Tokyu Stay Aoyama Residence

Living Space Residential





DG-1161 / Walls







WG-1336 / Cabinet Doors PS-1187 / Range Hood

Hotel Rose Garden Shinjuku



Common Area Residential







Park City Chuo-minato The Tower

Apartment











LE-1108 / Emergency door WG-696 / Walls

Apartment

Elevator





WG-2707 / Elevator doors and trims FW-7011AR, FA-1527AR, DPF-100 / Inside elevator walls





Apartment



Sun Grande Sakurabashi

RT-1111 / Doors and trims





FW-337AR / Inside Elevator

Apartment

© 2020, 3M. All rights reserved.

FE-1730 / Walls

Entrance Door Residential







DR-020 / Front Door House DR-015 / Front Door

DR-017 / Front Door

House








DR-016 / Front Door

DR-014 / Front Door

DR-003 / Front Door

House

Entrance Door Residential









Before

DR-017 / Front Door

Apartment

Before

DR-014 / Front Door Apartment

DR-014 / Front Door











Bows Stage Minami Aoyama



DR-019 / Front door

Apartment

Station Transportation





FW-237, FW-616, FW-655, WG-256 / Pillars, walls

FW-237, FW-616, FW-655, WG-256 / Walls, ceiling



FW-237, FW-616, FW-655, WG-256 / Walls



FW-237, FW-616, FW-655, WG-256 / Pillars



FW-612 / Lattice Tokyo Metro Ueno Station

Station Transportation











WG-1143 / Walls

JR East Chuo Line Higashikoganei Station


4

Station Transportation





ME-005EX, AR-Custom pattern / Walls





ME-005EX / Exterior wall panels



ME-005EX / Exterior wall panels, ceiling



ME-005EX / Walls



AR-Custom Pattern / Walls

Yurikamome Shimbashi Station

Station Transportation

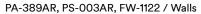




PS-003AR / Columns

PA-389AR, PS-003AR / Walls, front of counter








PS-003AR, FW-1122, PS-950 / Walls



PS-003AR, FW-1122, PA-389AR / Walls

Keisei Main Line, Keisei Ueno Station

Station Transportation



ME-1467 / Ceiling Tama Monorail, Takamatsu Station



WG-453, WG-846, WG-941, WG-1339, WG-1375 / Walls





ET-1772 / Walls

Tama Monorail, Tachikawa Minami Station

Station Transportation







FW-1021 / Louvers Tokyo Metro Ginza Line

AR Custom / Gate Doors

Keio Line Shinjuku Metro Station



Restroom Transportation









TIL-R454 / Wall Asakadai Train Station




FW-1122EX / Louvers Haseko Technical Center



After PA-181EX, ME-004EX, EX-Custom pattern / Exterior wall panels

Oakwood Hotel & Apartments Shin-Osaka



ME-007EX, PS-976EX, AE-1635EX, AE-1634EX, ST-442EX / Exterior wall panels

Nishi-ikebukuro Park Front Building









FA-1530EX / Entrance Archway

Tokyo Midtown Building





FW-1022EX / Signage After







FW-1022EX / Signage Before Supermarket

Glass Wall



DG-1587, AE-1933 / Walls

3M Japan Head Office Showroom



AE-1643, DG-Custom pattern / Wayfinding

Office Building



DG-1129 / Walls Namba SkyO Building


Glass Wall





DG-504 / Wayfinding/Directory DG-504 / Column Namba SkyO

Glass Wall







DG-37 / Walls

Sumitomo Fudosan Kojimachi First Building

DG-1434 / Wayfinding

SG Terrace Building





3M Commercial Solutions Division 3M Canada

P.O. Box 5757 London, ON N6A 4T1 1-800-364-3577

3M CenterBuilding 220-12E-04
St. Paul, MN 55144
1-888-650-3497

3M.ca/ArchitecturalFinishes 3M.com/ArchitecturalFinishes